### Research and Special Projects Division MEMORANDUM

DATE: September 19, 2014

TO: Chief Michael J. DeLeo

FROM: Captain William Butler

SUBJECT: Crime Analysis of Select Firearm Incidents (2011-2013)

Attached is the Crime Analysis report requested by the Council on Gun Violence Strategic Planning Subcommittee concerning firearm related violent crime. The report includes their request for an analysis of Homicides, Manslaughters, Street Robberies (UCR Highway Robbery) and Aggravated Assaults reported on UCR during calendar years 2011, 2012 and 2013. The 805 incidents were analyzed and mapped according to incident location, victim and suspect demographics, and reported home addresses. The results of the analysis are included in the attached maps and graphs.

The analysis clearly identifies that based upon the time period and crimes reviewed; black males between the ages of 18-29 represented a majority of both suspect involvement and victimization.

Of additional note are two areas of concern mentioned by members of the planning subcommittee. They are the incidence of gang involvement and domestic relationships. As mentioned in the graphs, incidents of street gang involvement in these crimes from 2011-2013 was 10% for suspects and 7% for victims. Based upon the same data and time period, only one robbery and 35 Aggravated Assaults involved a domestic relationship (4.5% overall).

Though the subcommittee did not request the 2014 information, I had our crime analysis personnel analyze the data for comparison. UCR statistics compiled by the Department for the time period of January through June 2014 indicated similar results for both suspect and victim demographics. Of the 152 qualifying crimes, gang affiliation was reported as 8% suspect and 9% victim. Moreover, firearm crimes with a domestic nexus represented less than 4% of the incidents reported in first half of 2014.

Respectfully submitted.



# TALLAHASSEE POLICE DEPARTMENT CRIME ANALYSIS UNIT

234 East 7<sup>th</sup> Avenue Tallahassee, Florida 32303



September 19, 2014

Dear Captain Butler,

Thank you for your recent contact with the City of Tallahassee Police Department Trends and Tactics Section (Crime Analysis Unit). In response to your request for crime statistics, please review the following information and find the documents attached to this page.

Analysis was conducted and information released pursuant to Chapter 119 of the Florida State Statutes. The primary statistical and/or geographical data source(s) used to complete this request was/were:

### Specific Details Narrative

Time Period: 1/1/2011 to 12/31/2013 Area: Citywide

#### **Detailed Description of Product Provided:**

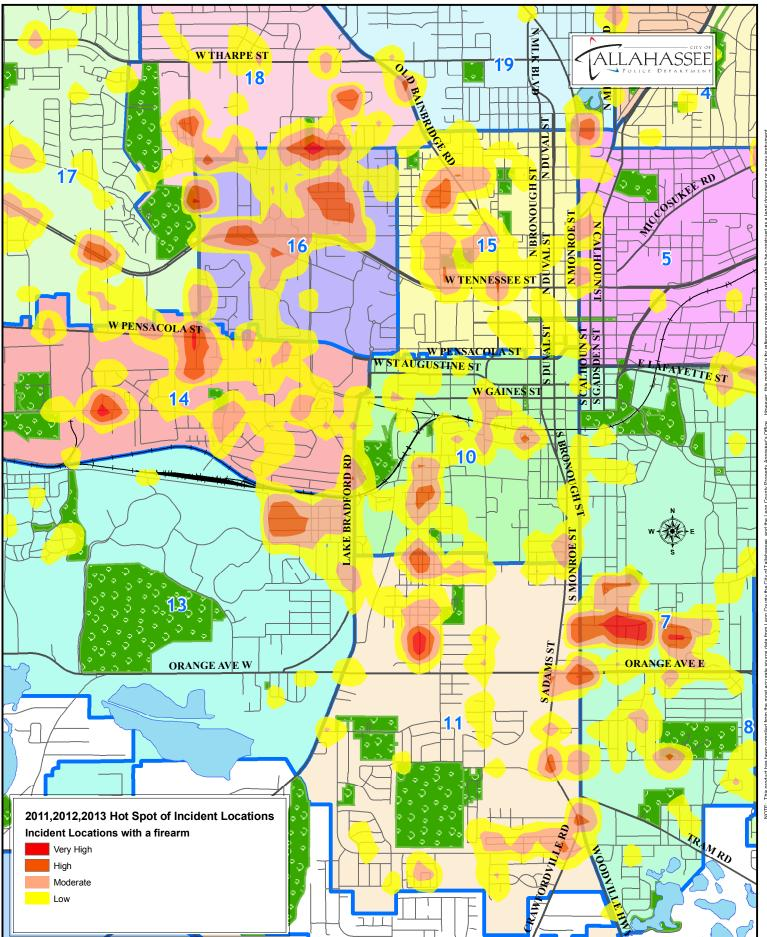
Gun violence initiative group statistical highlights for 2011, 2012, 2013

**Exceptions or Exclusions:** Not Applicable **Reason:** Not Applicable

If you should have any questions or concerns, please feel free to contact the Crime Analysis Unit. This report was completed by Antwan Wiley, Southern Sector Crime Analyst, (850) 891-4308

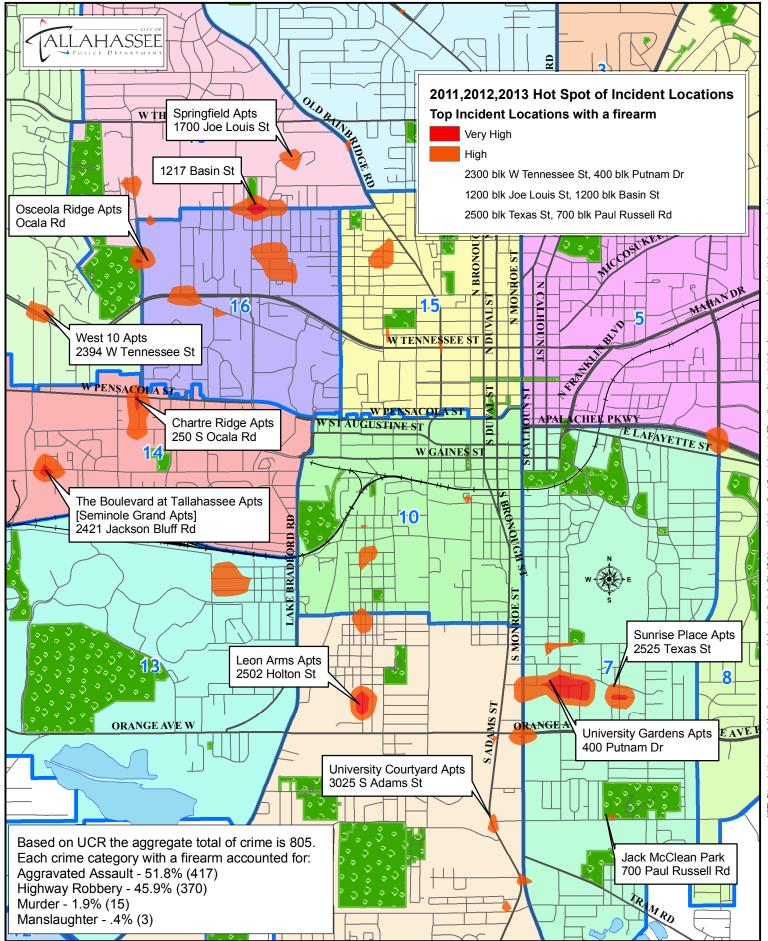
Attachment: Yes

**Disclaimer**: This product has been compiled from the most accurate source data from Leon County, the City of Tallahassee, and the Leon County Property Appraiser's Office. This product is for reference purposes only and is not to be construed as a legal document or survey instrument. Any reliance on the information contained herein is at the user's own risk. Leon County, the City of Tallahassee, and the Leon County Property Appraiser's Office assume no responsibility for any use of the information contained herein or any loss resulting therefrom. Dependent upon each individual request, information may be from a different statistical source or combination of sources, resulting in variable information. Calls for service and occurred criminal data change daily; therefore, while the product attached to this document was accurate at the time of completion, it may no longer be current.

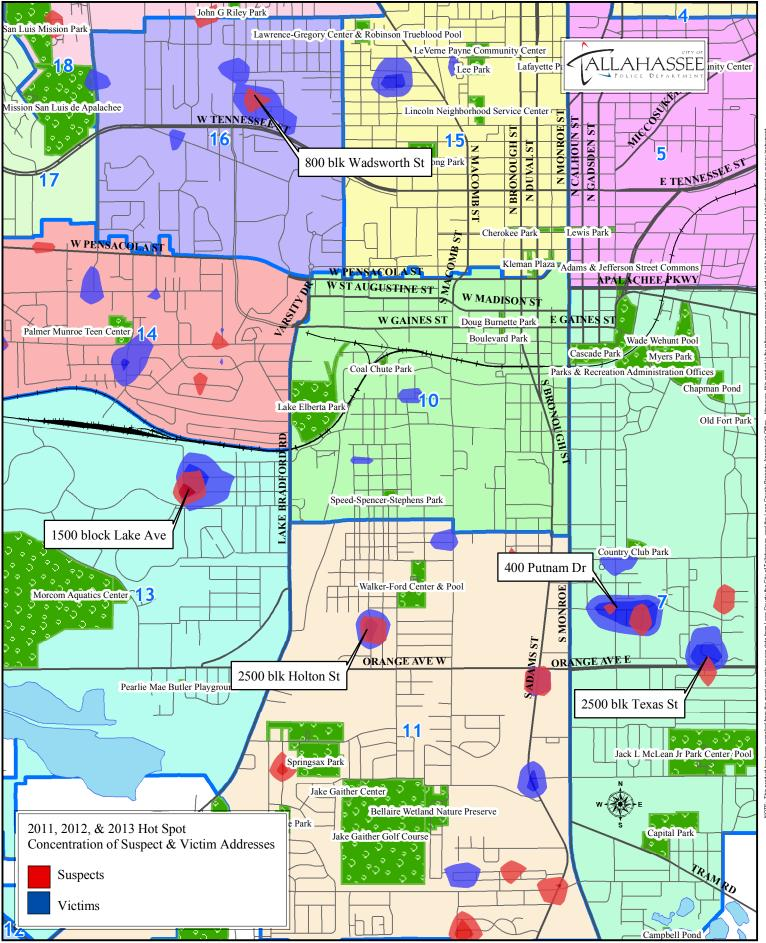


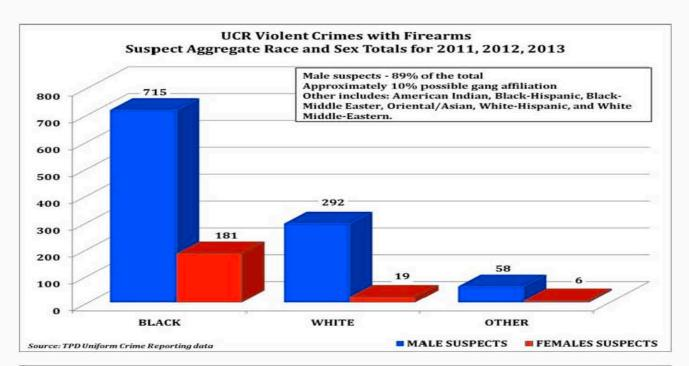
# 2011, 2012, AND 2013 HOT SPOT OF FIREARM INCIDENT LOCATIONS

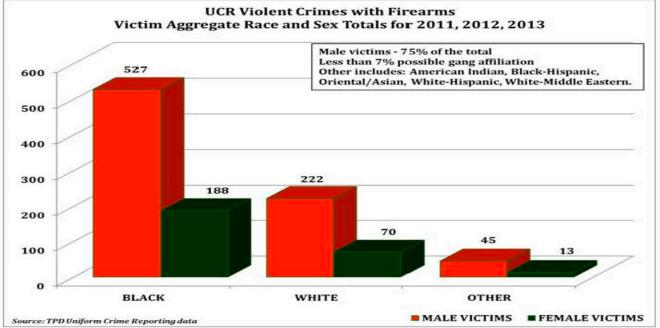
## 2011, 2012, AND 2013 HOT SPOT OF FIREARM INCIDENT LOCATIONS

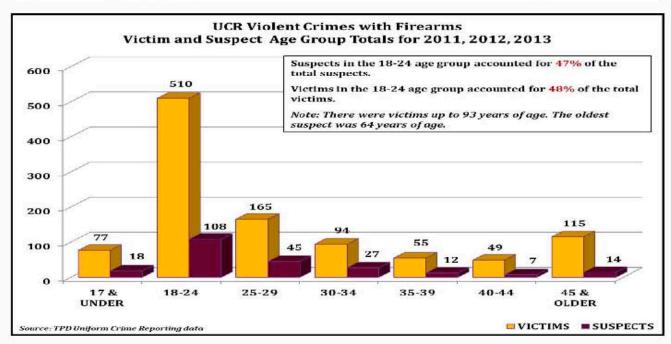


### 2011, 2012, AND 2013 HOT SPOT OF SUSPECT AND VICTIM ADDRESSES

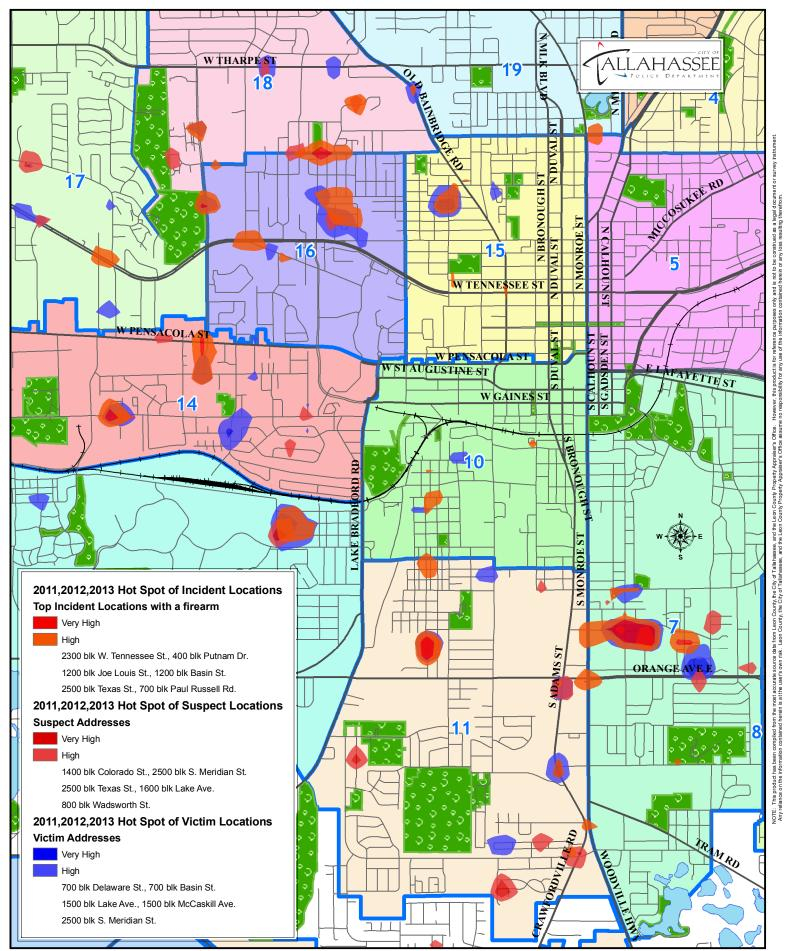








#### 2011, 2012, AND 2013 HOT SPOT OF SUSPECT AND VICTIM ADDRESSES AND FIREARM INCIDENT LOCATIONS





# TALLAHASSEE POLICE DEPARTMENT CRIME ANALYSIS UNIT

234 East 7<sup>th</sup> Avenue Tallahassee, Florida 32303



September 19, 2014

Dear Captain Butler,

Thank you for your recent contact with the City of Tallahassee Police Department Trends and Tactics Section (Crime Analysis Unit). In response to your request for crime statistics, please review the following information and find the documents attached to this page.

Analysis was conducted and information released pursuant to Chapter 119 of the Florida State Statutes. The primary statistical and/or geographical data source(s) used to complete this request was/were:

### Specific Details Narrative

**Time Period:** 1/1/2014 to 6/30/2014 **Area**: Citywide

**Detailed Description of Product Provided:** Gun violence initiative group statistical highlights for 2014

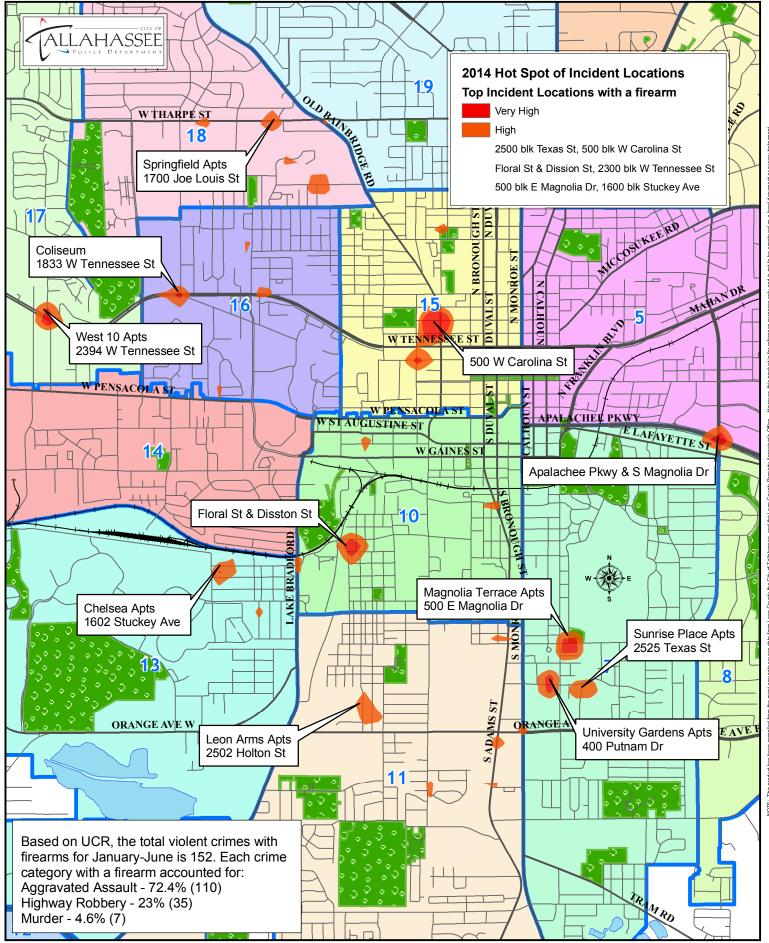
**Exceptions or Exclusions:** Not Applicable **Reason:** Not Applicable

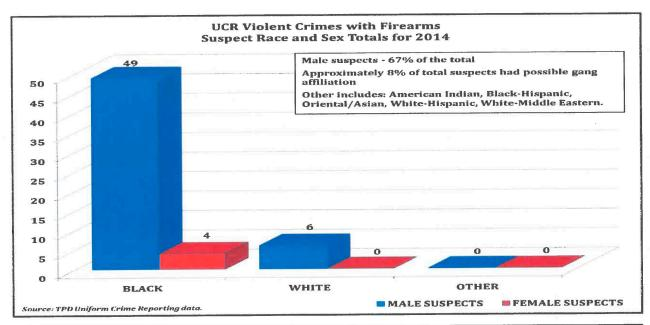
If you should have any questions or concerns, please feel free to contact the Crime Analysis Unit. This report was completed by Antwan Wiley, Southern Sector Crime Analyst, (850) 891-4308

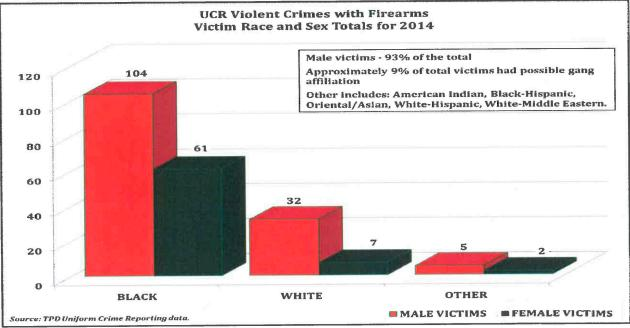
Attachment: Yes

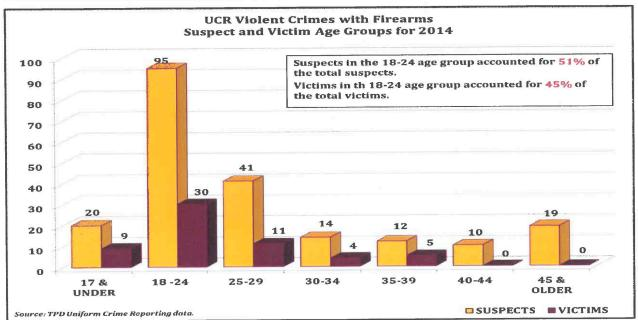
**Disclaimer**: This product has been compiled from the most accurate source data from Leon County, the City of Tallahassee, and the Leon County Property Appraiser's Office. This product is for reference purposes only and is not to be construed as a legal document or survey instrument. Any reliance on the information contained herein is at the user's own risk. Leon County, the City of Tallahassee, and the Leon County Property Appraiser's Office assume no responsibility for any use of the information contained herein or any loss resulting therefrom. Dependent upon each individual request, information may be from a different statistical source or combination of sources, resulting in variable information. Calls for service and occurred criminal data change daily; therefore, while the product attached to this document was accurate at the time of completion, it may no longer be current.

# 2014 HOT SPOT OF FIREARM INCIDENT LOCATIONS

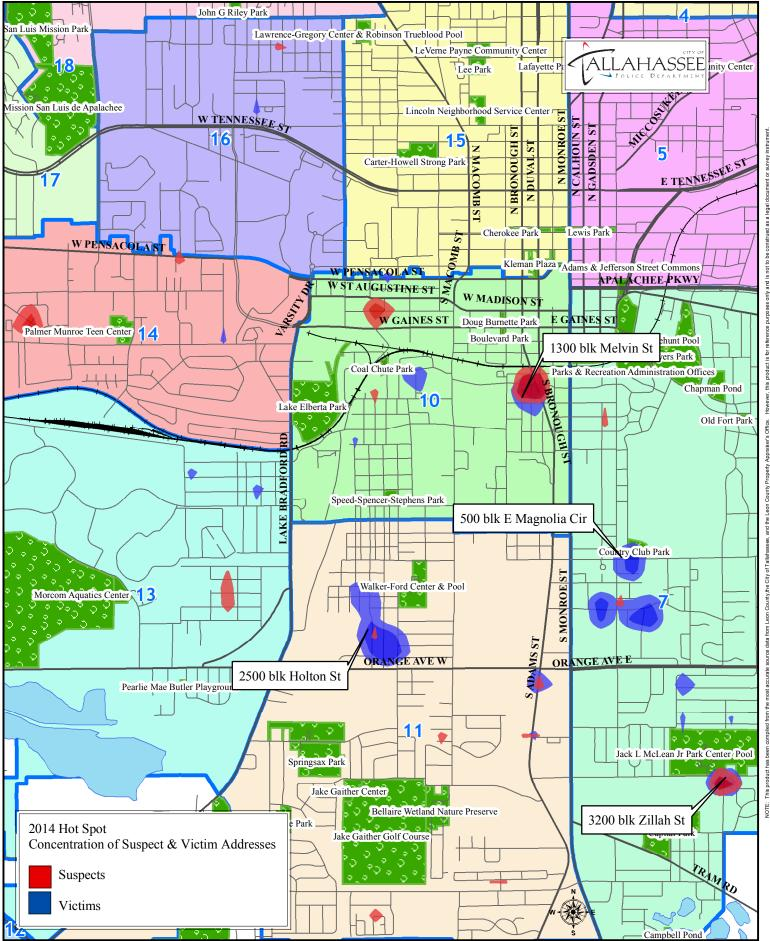








### 2014 HOT SPOT OF SUSPECT AND VICTIM ADDRESSES



: Leon Cou County Pi issee, and the and the Leon ( County, the City of Tallar a from Leon Co Leon County, , data risk. source own ri : This p eliance Any re